



## MODEL 2042 HEAVY DUTY, SIDE MOUNT SINGLE LEVER CONTROL

This unit is constructed entirely in bronze and stainless steel and is intended for the discriminating boat owner who is looking for durability and performance. It incorporates all of the features that make for good boating. The control handle has a very large arc of rotation to give good feel over both clutch and throttle. A clutch override button is provided to allow acceleration of the engine without engaging the gear. The throttle travel is 3" and the maximum clutch travel is 1-3/8".

The unit is extremely compact and is available in several versions. The standard finish would be a chrome plated handle and front housing.

## ORDERING INFORMATION

H – with one neutral safety switch

K – with chrome finish cover and handle

L - with polished brass finish cover and handle

M – with black epoxy finish cover and chrome finish handle

W - with removable sailboat handle (see note below)

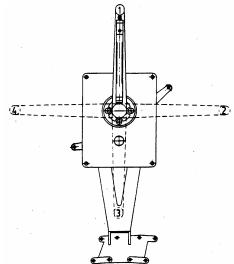
One cable connection kit for clutch and one cable connection kit for throttle must be ordered separately.

## **Ordering Numbers:**

2042-0901 (30 series cable)2042-0902 (40 series cable)2042-0903 Neutral Safety Kit

This control can be **ordered** (cannot be changed in the field) with the neutral position of the handle in any one of the four positions indicated. Position "1" which is vertically up is standard. Pleas specify the appropriate number when ordering. Example: 2042-K1

\*NOTE Due to geometrical restriction, positions 2, 3 and 4 are not available to sailboat handle (W) option.

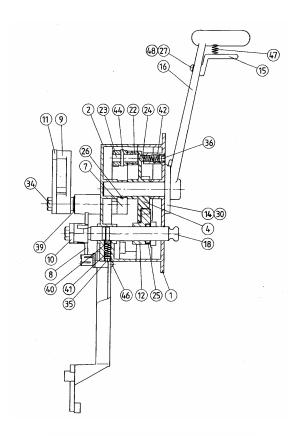


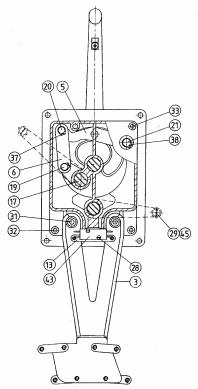
Materials: Die cast silicon bronze with stainless

steel hardware

Weight: 9 lb. (4 kg)

## DIMENSIONS AND PARTS MODEL 2042





Item	Quantity	Number	Description
1	1	2042-0001	Front Housing
2	1	2042-0002	Back Housing
3	1	2042-0003	Support
4	1	2042-0004	Cam
5	1	2042-0005	Drive Link
6	1	2042-0006	Connecting Link
7	1	2042-0007	Throttle Link
8	1	2042-0008	Clutch Lever
9	1	2042-0009	Throttle Lever
10	1	2042-0010	Clutch Lever Retainer
11	1	2042-0011	Throttle Lever Retainer
12	1	2042-0012	Clutch
13	1	2042-0013	Neutral Safety Bracket
14	1	2042-0014	Locking Bracket
14*	1	2042-0025	Locking plate (sailboat handle)
15	1	2042-0015	Locking Latch
16	1	2042-0016	Handle
17	1	2042-0017	Throttle Shaft
18	1	2042-0018	Clutch Shaft
19	1	2042-0019	Throttle Link Pin
20	1	2042-0020	Connecting Link Pin
21	1	2042-0021	Drive Link Pin
22	1	2042-0022	Throttle Roller
23	1	2042-0023	Throttle Roller Pin
24	1	2042-0024	Detent
25	1	1024-0814	Spring Pin - Clutch
26	1	1024-0814	Spring Pin - Throttle Link
27	1	1010-0808	Round Hd Philip Screw
28	2	1006-0310	Round Head Slotted Screw
29	3	1009-0806	Flat Hd Philip Screw
30	4	1009-0808	Flat Hd Philip Screw
31	2	1002-1014	Hex Socket Hd Cap Screw
32	2	1002-0820	Hex Socket Hd Cap Screw
33	2	1002-0832	Hex Socket Hd Cap Screw
34	2	1001-1110	Hex Hd Cap Screw
35	1	1016-1104	Hex Socket Set Screw
36	1	1016-1204	Hex Socket Set Screw
37	4	1029-1031	Snap Ring
38	1	1029-1037	Snap Ring
39	1	1029-1062	Snap Ring
40	1	1301-0108	Ball
41	1	1201-0001	Spring
42	1	1201-0062	Spring
43	1	6001-0104	Micro switch
44	2	1024-0510	Spring Pin
45	1	1009-0804	Flat Hd Philips Screw
46	2	1010-0806	Round Hd Philips Screw
47	1	1201-0009	Spring
48	1	2044-0017	Bushing

