

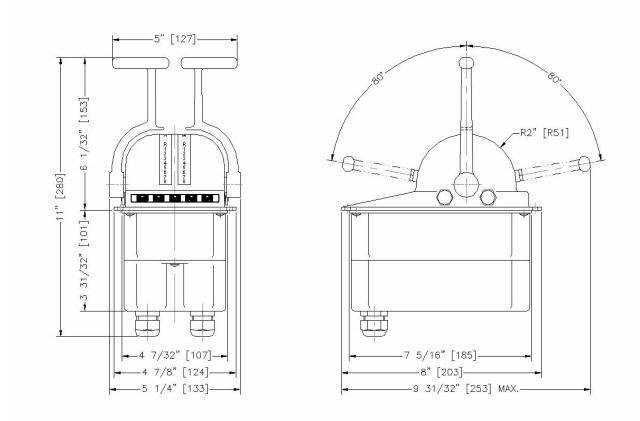


## MODEL 6504 CONTROL HEAD

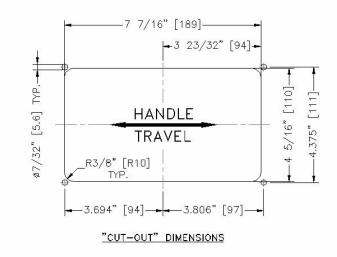
The model 6504 control head provides precision and reliability. This is intended for the sleek pleasure craft market. The control head integrates with all other Kobelt 6525 system Control products. It is also possible for this control head to incorporate steering, thruster control and many other shipboard functions to provide an overall package for the boat owner.

It is constructed entirely in bronze and stainless steel which will give many years of trouble-free service.

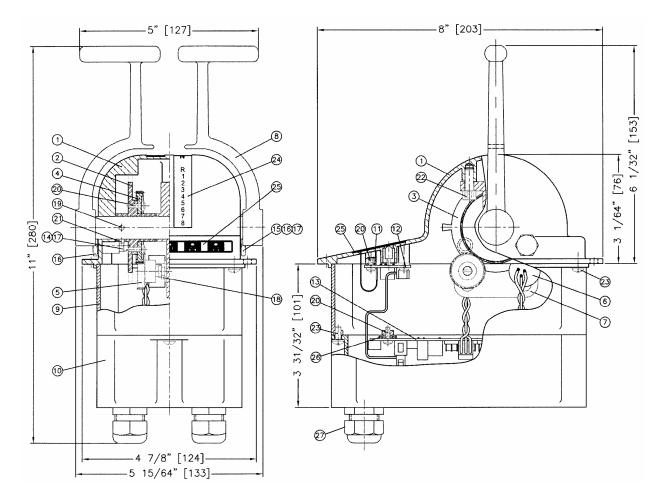
The control head comes with a membrane switch panel that can provide Station Select, Station Lock, Throttle Override, Synchronizer Mode as well as Trolling Mode to serve various controlling functions. Our standard 6525 microprocessor will accept the signals from this control head to provide time delay interlocks as well as 4 - 20 mA, PWM output or other control signals for electronic engines.



All dimensions in inches (mm)







## DIMENSIONS AND PARTS LIST MODEL 6504

| Item | Qty | Part No.   | Description      | ltem | Qty | Part No.  | Description            |
|------|-----|------------|------------------|------|-----|-----------|------------------------|
| 1    | 1   | 6504-0001  | Dome             | 15   | 4   | 6509-0007 | Friction / detent nut  |
| 2    | 1   | 6509-0004R | Cam (right)      | 16   | 2*  | 6509-0013 | Friction plug          |
| 3    | 1   | 6509-0004L | Cam (left)       | 17   | 4*  | 1201-0062 | Spring                 |
| 4    | 2   | 6522-0014  | Gear Drive 64T   | 18   | 2   | 7169-0015 | Washer                 |
| 5    | 2   | YPB-3232   | Gear driven      | 19   | 2   | 1025-0816 | Spring pin             |
| 6    | 2   | Pot-5      | Potentiometer 5K | 20   | 12  | 1012-0606 | Pan hd Philips screw   |
| 7    | 1   | 6509-0006  | Pot bracket      | 21   | 2   | 1016-0804 | Set screw              |
| 8    | 2   | 6504-0002  | Handle           | 22   | 2   | 1002-1010 | Hex socket capscrew    |
| 9    | 1   | 6509-0002  | Spacer           | 23   | 6   | 1010-0804 | Round hd Philips screw |
| 10   | 1   | 6509-0003  | Cover            | 24   | 2   | 6504-0003 | Label                  |
| 11   | 4   | 6009-7590  | Switch bushing   | 25   | 1   | 6509-1005 | Switch pad             |
| 12   | 1   | 6509-2009  | Circuit board    | 26   | 4   | 6009-7212 | Washer                 |
| 13   | 1   | 6541-0001C | Head board       | 27   | 2   | 6001-0249 | Cable gland            |

\* item not shown on diagram

Data displayed are for information only and subject to change without notice

